

# A.J. FLECTHER OPERA THEATER TECH RIDER

Revised February 28, 2023



### **VENUE INFORMATION**

This intimate 600-seat theater offers a unique experience perfect for ballet, opera, concerts, and comedy with the farthest balcony seat less than 70 feet from the stage. Located on the east side of the Martin Marietta Center for the Performing Arts, this unique venue is home to the Carolina Ballet. A wide variety of other performers and guests have also graced the stage such as; Boney James, Post Modern Jukebox, Richa Sharma, Hannibal Buress, and Vice President Kamala Harris.



TABLE OF CONTENTS	
VENUE INFORMATION	1
TABLE OF CONTENTS	2
LOCATION	3
DIRECTIONS	3
HOUSE POLICIES	4
TECHNICAL LABOR INFORMATION	5
STAGE INFORMATION AND MEASUREMENTS	6
SOFT GOODS	9
AUDIO VIDEO INFORMATION	10
LIGHTING AND POWER INFORMATION	11
EXHIBITS	
EXHIBIT A – STAGE DRAWINGS	14
EXHIBIT B – DRESSING ROOMS	16
EXHIBIT C – PIT DIMENSIONS	17
EXHIBIT D – SEATING CHART	18
EXHIBIT D – PARKING POLICY	19
EXHIBIT E – PRODUCTION PARKING MAPS	20
EXHIBIT F – LOADING DOCK ACCESS MAP	22



### LOCATION

A.J. Fletcher Opera Theater is located at the southern end of Fayetteville Street in downtown Raleigh, between Salisbury, South and Wilmington Streets.

### **DIRECTIONS**

#### FROM I-40 / WEST RALEIGH

Take I-40 East towards Raleigh. From I-40 take exit 298-B. Turn right on South Saunders St. Go 1.5 miles north on S. Saunders St. Turn right onto South St. Go 2 blocks. The Martin Marietta Center for the Performing Arts is on the right.

### FROM US-1 / CAPITAL BLVD. / NORTH RALEIGH

Take US-1 South into Raleigh. US-1 becomes Capital Blvd. Stay on Capital Blvd., crossing over I-440 (the Beltline). After you cross I-440 go another 3.4 miles south. Capital Blvd. becomes Dawson St. Go 10 blocks south on Dawson St. (0.8 miles). Turn left onto South St. Go 3 blocks on South St. The Martin Marietta Center for the Performing Arts is on the right.

### FROM US-70 / GLENWOOD AVE. / NORTHWEST RALEIGH

From Glenwood Avenue / US-70, follow the US-70 E. signs toward downtown Raleigh. US-70 travels along Glenwood Avenue, turns onto Wade Avenue, then exits onto Capital Blvd. heading south. Capital Blvd. becomes Dawson St. Go 10 blocks south on Dawson St. (0.8 miles). Turn left onto South St. Go 3 blocks on South St. The Martin Marietta Center for the Performing Arts is on the right.

### FROM US-64 / NEW BERN AVE. / EAST RALEIGH

Take US-64 West toward Raleigh. US-64 becomes New Bern Ave. Follow New Bern Ave., crossing over I-440. After you cross I-440 go another 2.5 miles west. New Bern Ave. then becomes Edenton St. Go 1.2 miles on Edenton St., pass the State Capitol and turn left onto Dawson St. Turn left onto South St. Go 3 blocks on South St. The Martin Marietta Center for the Performing Arts is on the right.

#### ALL TRUCKS / SHOW TRANSPORT / DELIVERIES

From I-40 / I-440, take exit 298-B. Turn north on S. Saunders. Go 0.5 miles and bear right on S. McDowell. **To Meymandi and Kennedy Docks:** Drive 0.7 miles. Turn right onto South St. Turn next right on Salisbury. Dock is in Kennedy Theatre parking lot on left. **To Fletcher and Memorial Docks:** Drive 0.5 miles to Martin Luther King exit. At top of exit ramp, turn right on MLK. Turn left at second traffic light onto Wilmington. Second driveway on left leads into dock and parking area.



### **HOUSE POLICIES**

### **EVENT PERSONNEL**

A Martin Marietta Center Production Supervisor must be present in the venue for ANY activity within the building. A crew minimum of three (3) technicians is required for any event. For safety and security of the audience during an event, a minimum of three (3) ushers, one (1) uniformed police officer, and one (1) inhouse PAC security personnel will be required.

### **VENUE ENTRANCE**

Production personnel will most often enter through the doors at the rear of the building. Any activity in the center will require a door guard to be posted at designated entrances, to be determined by Management.

### **PARKING**

Please see Parking Policy (<u>Exhibit E</u>). Parking is available at prevailing rates in parking lots and decks surrounding the Martin Marietta Center. Parking in the Loading Dock (except for loading or unloading) is strictly prohibited and violators will be towed at owner's expense. Please refer to <u>Exhibit F</u> and <u>Exhibit G</u> for parking maps and additional details. For oversized vehicles, please check with Production Supervisor, or Front of House Manager, for instructions on where to park.

### **DECORATING**

At no time shall decorations or equipment be placed in or on the venue, walls or corridors, nor shall any signage be supported by nails, tacks, screws or tape on walls, doors, railings or woodwork without prior approval by the Production Supervisor. Painting, staining, or any other scenic treatment is not permitted in the theatre. Helium balloons are never allowed in the building. \*Banners will not be allowed to be hung from the RMA balcony or staircases.

#### LOBBY SET-UPS

Arrangements for tables, chairs, skirting, easels or related items must be made in advance of the event with the Front of House Manager.

#### **FOOD & DRINK**

At no time are food and drink permitted onstage or in control booths.

#### **SMOKING**

The entire building is a no smoking facility.

### TELEPHONES AND INTERNET

Phone and high-speed data lines can be contracted for a client's needs in most areas.



#### **DELIVERY AND PICK-UP**

All deliveries must be scheduled with the Production Supervisor. Upon load out of an event, all related equipment and material must be removed. Anything left in the building subsequent to an event will be disposed of.

### **EXPENDABLES**

Martin Marietta Center can provide hardware, lumber, gel, tape, office supplies or other expendables at additional costs.

### SPECIAL EFFECTS

Any pyrotechnic effects will require a permit which will be obtainable on the behalf of the client. Please provide at least two week's notice along with a diagram showing locations and types of effects intended. The client will also need to provide an MSDS for each effect as well as flame-proofing certificates for all scenery used in the show.

Pyrotechnics and atmospheric effects (CO<sub>2</sub> fog or chemical haze or smoke) will affect our fire alarm sensors and require fire watch personnel. Any open flame, violation of the fire curtain line, or altering or obscuring any fire exit or path to a fire exit, will also require fire watch personnel.

### **IMPORTANT NOTE**

At no time will any individual not directly connected to the production and familiar with its execution be allowed onstage or backstage. Arrangements should be made for friends and family to meet company members in the lobby. *This is not negotiable*.

Any scenery, curtains, furniture, or flying drops used in a production in our theaters should be either, a) fabricated from materials certified as inherently flame retardant, or b) treated in some fashion with a certified flame retardancy chemical treatment in the methods outlined by the manufacturer of that chemical. We reserve the right to request any applicable certificates, affidavits or receipts indicating such, and the right to deny use of any questionable materials or scenery.

### TECHNICAL LABOR INFORMATION

Martin Marietta Center is owned and operated by the City of Raleigh. To ensure the safety of personnel, patrons and property, no one except City of Raleigh Stage Technicians may operate any house owned equipment. At no time will the failure to fulfill a call allow persons other than City of Raleigh employees to operate any house equipment. Martin Marietta Center retains the right to approve decorators, contractors or other service personnel employed by the client.

All labor is provided by the Martin Marietta Center for the Performing Arts. Crew calls should be supplied to the Production Supervisor as far in advance of the event as possible. There is no full-time stage crew;



all technicians are scheduled by the Production Supervisor per the client's request and billed accordingly. Unscheduled calls or changes which arise during the production process should be communicated to the Production Supervisor in a timely manner to ensure the most qualified personnel are secured.

Cancellation of scheduled calls is subject to full labor charges if all attempts to contact crew personnel are unsuccessful.

Calls are scheduled at a four (4) hour minimum and no more than five (5) hours between meal breaks. There is a minimum two (2) hour call back from a meal break on continuous calls. Meal breaks are either a one (1) hour unpaid break, or a half (½) hour break that is paid and catered. Fifteen (15) minute breaks are taken at the mid-point of each call. Work cannot be scheduled in overtime without the Production Supervisor's approval.

Overtime (payable at 1 ½ times the current pay rate) will be assessed for any work done between midnight and 8am, or when the production requires the same person to work more than forty (40) hours in one payweek that runs from Monday - Sunday.

Safety to persons and property is considered the most important rule of consideration. If at any time the well-being of staff, patrons or equipment is threatened or jeopardized, it is within the power of the house staff to terminate these actions immediately.

### STAGE INFORMATION AND MEASUREMENTS

### **SEATING CAPACITY**

604 (Please see Exhibit D for seating chart.)

### LOADING ACCESS

One truck high loading bay is located on the east side (Wilmington Street) adjacent to the stage house. The bay area is 15' x 20' with a roll up door to USL and to an outside staging area. Portable dock plate is available.

#### LOADING DOCK

10'-0" wide x 10'-0" high, 4'-0" above street level

### STAGE ROLL UP DOOR

9'-6" wide x 10'-0" high

### PROSCENIUM:

Height: 28'-0" (not architectural)

Width: 44'-6"



#### STAGE DECK

(Please see Exhibit A for a drawing.)

Height: 3'-0" from the auditorium floor
 (Two sets of removable steps access the house directly from the apron)

Depth: Plaster Line to US wall: 38'-6"Plaster Line to Apron edge: 1'-6"

Total stage depth: 40'-0"

Width: Center Line to SL wall: 32'-0"
Center Line to SR fly rail: 30'-0"

The deck surface is black, recycled plastic floor panels. Lagging into or painting the deck is not permitted.

### **ORCHESTRA PIT**

(Please see Exhibit C for a drawing.)

Width: 31'-6"

• Depth: 10'-7" at center of the arc

The orchestra pit is a mechanical lift that can be set at any height from orchestra to stage level. Access to the orchestra pit during performances is through the house, pit door or from the stage. Access from the house is only allowed when the pit is at house level. The lift cannot be operated during a performance or at any time while

the general public is in the auditorium without special consent of the Production Supervisor.

### **DRESSING ROOMS**

(Please see Exhibit B for a drawing.)

There are two dressing rooms on stage level, one with private bathroom.

At the basement level there are eight dressing rooms with lighted mirrors, shelves and clothes racks that seat between 5 and 12 people each. There are also bathrooms with showers for men and women.

Loading downstairs can be from street level or from the stage level via a passenger elevator. The elevator door measures 6'-11" high and 47" wide. The interior is 5' wide and 7'-8" deep.

A washer and dryer are located on the basement level. Dry cleaning service can be arranged. Clothes hangers or towels can be provided at additional charge.

### **FLY SYSTEM**

The fly system is a JR Clancy single purchase counterweight system. The operating rail is located on the deck SR. Hemp Pin Rails are also located SL and SR 25' above the deck. The hemp rails run the full depth of the stage with pins on 12" centers. The loading bridge for the arbors is located at SR at 52' above the deck. All SR rail positions are accessed by a ladder on the USR wall or auditorium stairwell. The SL rail and the grid are accessed by an auditorium stairwell.



### RIGGING AND FLY SYSTEMS

Please discusses any and all applications of rigging with a production supervisor during your advance conversations **BEFORE** you arrive at the theatre. Any application of rigging must be approved by a production supervisor.

If possible please send a complete lineset schedule to the production supervisor. Please discuss any alterations to the house hangs were applicable.

Please make note of working load limits for the linesets. If your show has flying elements that are heavier than the working load limit the preferred solution is to use rigging motors. Please have this discussion during your advance conversations with a production supervisor **BEFORE** you arrive at the theatre. We can help offer solutions that are best for your event.

### **LINESETS**

The A.J. Fletcher Theater has 54 linesets on average 6" centers. House battens are 1½" sch. 40 pipe; weighing 160 lbs., with 6 pick-up lines on approximate 12' centers.

Sheaves are underhung and *cannot* be kicked. Please see attached line schedule.

Batten length: 60'-0"
Grid Height: 58'-10"
Out Trim: 57'-0"
In Trim: 3'-9"

Arbors: Height: 9'-6" Weight capacity: 2000 lbs.
Counterweight: Steel bricks are 5" wide, 17 or 34 lb

### STANDARD HOUSE HANG – LINESET SCHEDULE

Line #	Dist. from PL	House Hang	Line #	Dist. from PL	House Hang
1	2'-5"	Border	28	19'-5"	Electric 3
2	2'-11"	Legs	29	20'-5"	Spare Legs
3	3'-5"		30	20'-11"	White RP Screen/ Bounce
4	4'-5"	Electric 1	31	21'-5"	
5	5'-5"		32	22'-5"	
		Projection Screen	33	22'-11"	Border
7	6'-5"		34	23'-5"	Legs
8	6'-11"		35	23'-11"	
9	7'-5"	Border (full stage black, split)	36	24'-5"	
10	7'-11"	Legs	37	25'-5"	
11	8'-5"		38	25'-11"	



12			39	26'-5"	
13	9'-5"		40	27'-5"	Electric 4
14	10'-5"		41	28'-5"	
15	11'-5"	Electric 2	42	28'-11"	Border
16	12'-5"		43	29'-5"	Legs
17	12'-11"		44	30'-5"	
18	13'-5"		45	31'-5"	Black Scrim
19	13'-11"		46	32'-5"	Electric 5
20	14'-5"		47		
21	15'-5"	Border	48	33'-5"	
22	15'-11"	Legs	49	33'-11"	Legs
23	16'-5"		50	34'-5"	
24	16'-11"		51	35'-5"	Border (full stage black)
25	17'-5"	Border (full stage black, split)	52	35'-11"	
26			53	36'-5"	Gray RP Screen
27	18'-5"		54	38'-5"	White Cyc (bounce)

### SOFT GOODS

All curtains are Black 16 oz velour, lined and are sewn flat. Note lineset schedule for typical hanging positions.

### MAIN CURTAIN

2 Panels 27' wide x 29' high (Forest Green/ 25 oz velour/lined, 50% fullness). Guillotines, controlled SR. Does not travel.

### **BORDERS**

4 60' wide x 12' high

### **LEGS**

6 Sets 12'-9" wide x 25' high (per panel)

### **FULL STAGE SPLIT BLACK**

2 Sets 35' wide x 25' high (per panel)

### **FULL STAGE BLACK**

1 60' wide x 25' high

### WHITE PLASTIC CYCLORAMA

60' wide x 26'-8" high



### **GRAY PLASTIC CYCLORAMA**

60' wide x 26'-8" high

#### **BLACK SHARK'S TOOTH SCRIM**

60' wide x 25'-0" high

### SIDE TABS

4 Panels per side; 8' wide x 25'-0" high, permanently installed Some refurbished leg panels may be available. These are 27' high with no fullness.

### **ADDITIONAL SPACE**

Several multi-purpose rooms exist in the complex. Subject to availability, it is possible to utilize these rooms as offices, additional dressing rooms, rehearsal space, or work areas.

### AUDIO VIDEO INFORMATION

#### SOUND SYSTEM

Twelve Renkus-Heinz TRC81KH and four TRC82K speaker enclosures ring the proscenium, supported by four BPS12-1 subwoofers, two on the floor and two in the center on the first catwalk. These are driven by three Crown XTi 1002 amplifiers for the mains, and one Yamaha P7000s power amplifier for the subwoofers. This system uses a Behringer X-32 digital console for front of house mixing.

Five patch bays on deck, three in the orchestra pit, and one on each pin rail make for complete and convenient analog patching capabilities, as well as several shielded Cat-6e patch points for digital snakes and video. Four Yamaha MSR400 12" full range powered speakers make up the hall's standard monitor rig. Supplementary powered monitors owned by the complex may be available for an additional charge dependent on other bookings.

Three Crest CK-V amps power the 70-volt system, utilizing full coverage of all dressing rooms, rest rooms, lobbies, stairwells, production and spot booths for show program and paging. Paging can be accomplished via the Clear-Com main station announce feature, or from a separate mic or line level source at the Stage Manager's position. A full four-channel Clear-Com system allows communications to all production areas.

Two Mackie HR824 studio reference monitors provide additional audio cue for the control booth. CD, Bluetooth, Auxiliary cable, and limited USB formats are available playback options.

A color front- –of -house camera provides video coverage to a monitor at the Stage Manager's position, and video lines to all production areas make further monitoring possible. The listening-assisted system utilizes R37 FM receivers by Williams Sound. The house does not supply batteries for battery powered audio equipment.



### **VIDEO SYSTEM**

- One AW-UE150 PTZ Camera set up as the main house camera
- Full Cat 6 network throughout the venue
- One Panasonic AW-RP60 Remote Camera Controller that is shared between all theatres
- Hard wired internet available for streaming
- Rear Projection Screen 28.8'x18' permanently on a lineset between linesets 5 and 6 and
   CANNOT be moved
- Panasonic PT-RQ35KU 30K Lumen 4K Laser projector with 0.7 Fixed Short Throw Lens 0.9-1.1
   Zoom Short Throw Lens 2.7-5.2 Zoom Long Throw Lens

### LIGHTING AND POWER INFORMATION

#### **ELECTRICS: COMPANY SWITCH**

Primary power is provided through two fused 400 amp 120/208 volt 3 phase 5-wire company switches located USC. Two additional 100 amp 120/208 volt Hubbell #5100 5-pin and sleeve, switched outlets are located DSL, two DSR and two on the SR end of the first FOH catwalk. A filled water pipe ground exist USL.

Total stage house power and locations:

- 2 400amp 3 phase USC
- 2 100 amp 3 phase Hubbell #5100 DSL
- 2 100 amp 3 phase Hubbell #5100 DSR
- 2 100 amp 3 phase Hubbell #5100 first catwalk
- 4- L6-30 (30 amp, 1ph, 120/240 volt) receptacles on third catwalk
- 2- L21-20 (20 amp, 3ph, 120/208 volt) receptacles on third catwalk at spot booth
- 1- L21-20 receptacle center of first and second catwalks, left and right pin rails, and left and right balcony boxes at the proscenium.

City of Raleigh electricians do all connects and disconnects. Adapters from Hubbell 5100 to (5) cam-lock females may be available.

### **DIMMING & CONTROL**

All stage dimmers are ETC Sensor, D20E. There are 288 dimmers at 2.4kw each. House lights are in dimmers 289-312; all stage worklights and non-dims can be controlled by DMX. All positions are wired dimmer per circuit.

There is no patch bay, breakout panel, or FOH transfer. The dimmer vault is located on the SL Pin Rail.

DMX isolation and patching is available in the control booth to outlets throughout the theatre. There is also a CAT-5 and a Coax data network system distributed throughout the theatre. The house console is ETC's



Ion 1000 with dual standard monitors and designer remote station. The house dimmers should be protected from any DMX source or receiver not provided by Martin Marietta Center by means of an optical/electrical isolator.

### **DIMMER ALLOCATION**

Position	Dimmers	Non-Dims	DMX and Data
First Catwalk, 30' throw, ± 80°	133-144	1-4	Yes
Second Catwalk, 40' throw, ± 60°	146-168	1-4	Yes
Third Catwalk, 70' throw, ± 40°	169-180	1-4	Yes
HL Balcony Rail	202-211		No
HR Balcony Rail	181-190		No
Ctr Balcony Rail, 30' throw, ± 10°	223-232	1-4	Yes
	•		
First Electric	1-24		No
Second Electric	25-48		No
Third Electric	49-72		No
Fourth Electric	73-96		No
Fifth Electric	97-120		No
SR multi drops	121-132		No
DSL Deck	235-243	5-8	Yes
USL Deck	253-261	5-8	No
DSR Deck	244-252	5-8	Yes
USR Deck	262-270	5-8	No
Orchestra Pit	271-276		Yes
SL Jump	277-282	9-12	Yes
SR Jump	283-288	9-12	Yes

### LIGHTING INSTRUMENTATION & ACCESSORIES

All instrumentation is equipped with C-clamps, safety cables and gel frames. A plot of the house hang is available in DWG file format:

• Third Catwalk 20- Source Four 10°, 575w



- Second Catwalk
   22- Source Four 19°, 575w
- First Catwalk 14- Source Four 26°, 575w
- High Box Boom 6- Source Four 19°, 575w, HL and HR
- 2- Robert Juliat Korrigan follow spots 1200w
   Throw from the spot booth is 70' to the plaster line, at a 40° above horizontal.
- HL Balc Rail 4- Source Four 26°, 575w
  - 4- Source Four 36°, 575w
- Ctr Balc Rail 2- Colortran 8" Fresnels, 1000w (curtain warmers)
  - 1- Source Four 19°, 575w
  - 1- Source Four 26°, 575w
  - 9- Source Four 36°, 575w
- HR Balc Rail 4- Source Four 26°, 575w
  - 4- Source Four 36°, 575w

### Available overstage:

- 16- Source 4 36 degree 575w
- 40- Source 4 26 degree 575w
- 12- Source 4 19 degree 575w
- 24- Source 4 Parnels 750w
- 8-3 cell Altman cyc light 1kw model FC-1
- 4- Miniten 500w

### CABLE

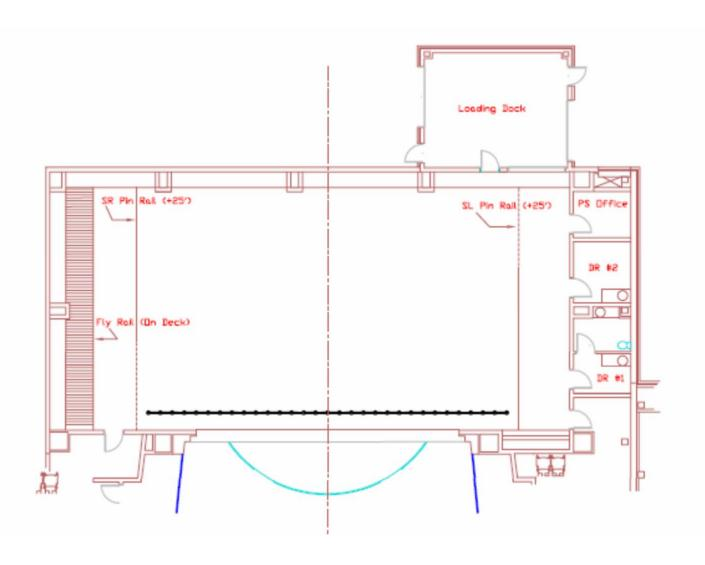
All single cable is 12/3 type SO, all multi-cables are 12/14. All connectors are 20 amp stage pin, VSC 19-pin, or compatible.

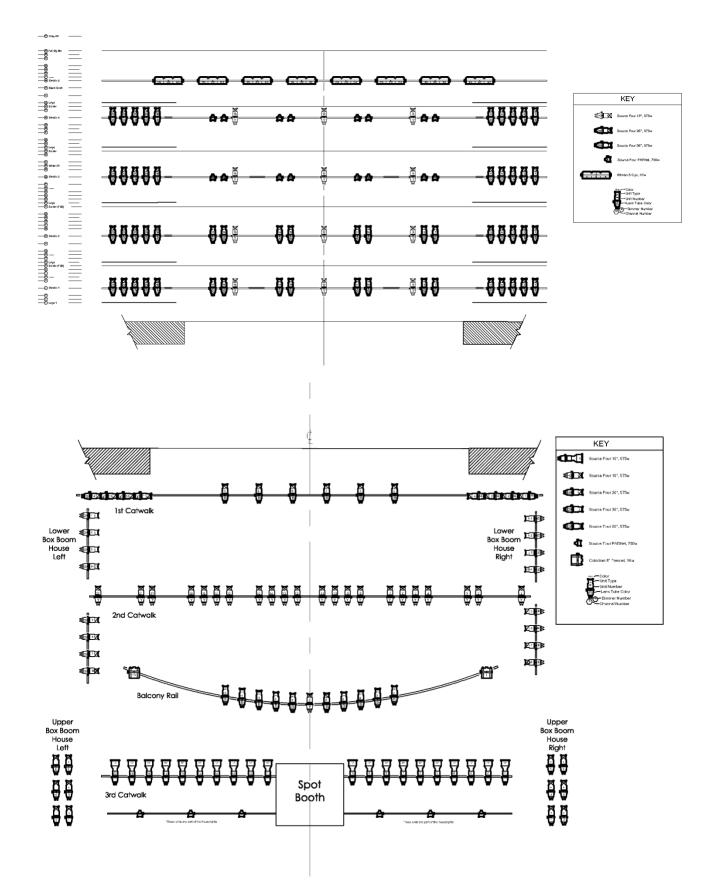
- 4 50'
- 20 25'
- 20 15'
- 30 10'
- 30 5'
- 30 Twofers

The center can supply color media, templates, or gaffer's tape at additional charge.



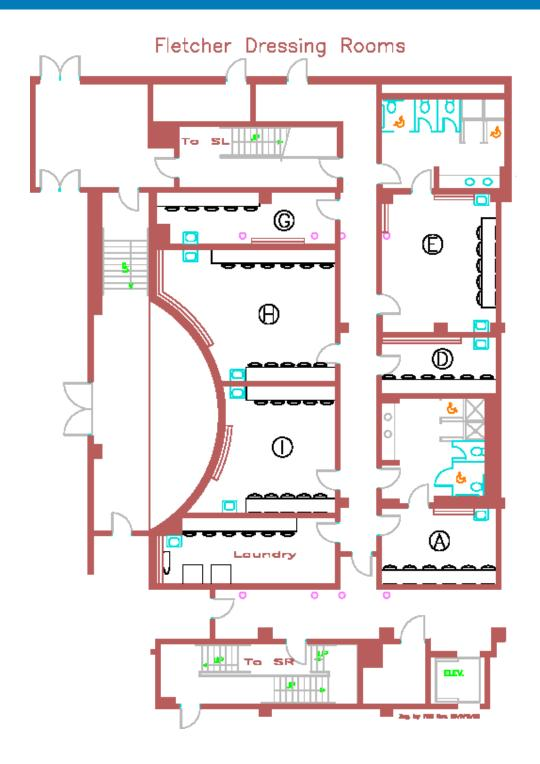
### EXHIBIT A – STAGE DRAWINGS





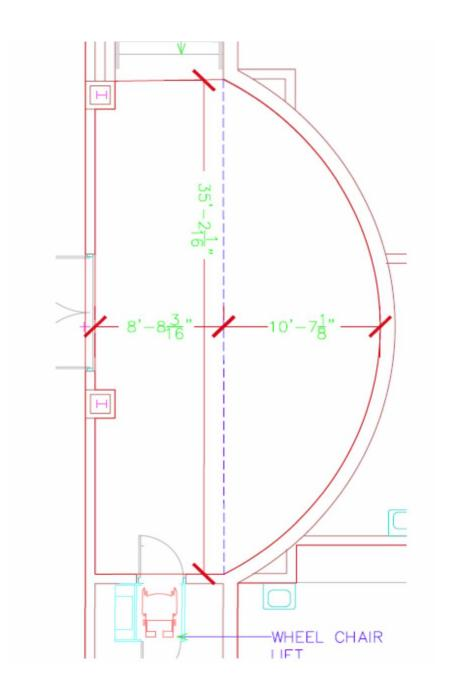


### EXHIBIT B – DRESSING ROOMS





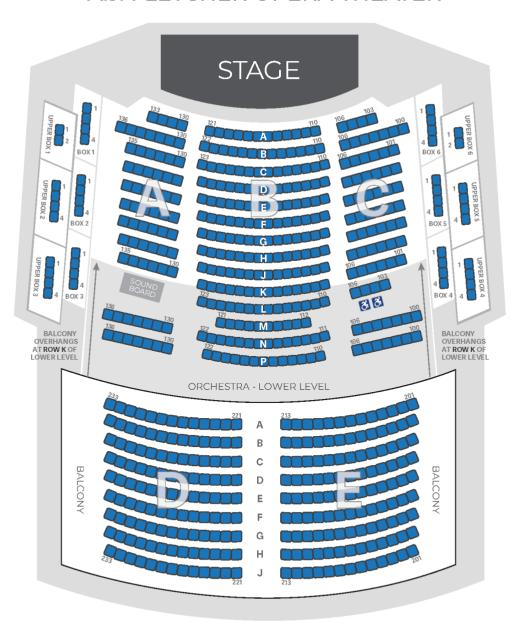
# EXHIBIT C - PIT DIMENSIONS





### EXHIBIT D - SEATING CHART

# A.J. FLETCHER OPERA THEATER







### **EXHIBIT D - PARKING POLICY**

Parking lots surrounding the Martin Marietta Center for the Performing Arts are monitored by the City of Raleigh parking department. These areas include the Kennedy Theatre and Wilmington Street parking lots. A parking pass issued by the Martin Marietta Center is required to park in these locations.

Signs are displayed throughout these locations noting areas where parking is not permitted. Parking in these areas without a proper parking pass will result in a ticket issued by the City of Raleigh parking department.

Parking in the Gravel Lot (F) across from the Kennedy Theatre lot is also not permitted. This area is designated to an organization and without the appropriate pass you will be ticketed.

Parking in the bus lane located off Wilmington Street is also not permitted. This area is designated for buses only and parking in this area will result in a ticket issued by the City of Raleigh parking department.

All clients will be provided with two temporary parking passes that will only be valid for the time they are booked for their event. The parking spaces for Raleigh Memorial Auditorium and Fletcher Theater are located in front of the mechanical building in the Raleigh Memorial Auditorium/Fletcher backstage lot (see **Exhibit E**).

The production parking spaces for Meymandi Concert Hall and Kennedy Theatre are located in the Kennedy Theatre parking lot (see **Exhibit E**).

The Production Supervisor for each venue will provide the client with the two temporary passes upon arrival. The client must then fill out the vehicle information and place the passes in the windshield of their vehicle. The client will only be allowed to park in the assigned spaces, all other spaces are reserved for full time Martin Marietta Center staff only.

If the client needs to switch vehicles at any point during their booked time in the space, they must bring back the original pass to the Production Supervisor and will then be given a new pass for the new vehicle. There will never be more than two passes available at any time. The pass should always be visible in the windshield of the vehicle when parked onsite. Passes will only be valid during the times listed on the pass. Any violations will result in loss of parking privileges and possible towing of the vehicle at the owner's expense.

All loading docks are to be kept clear except for trucks/buses for events that are currently booked in the corresponding theater or for vehicles actively dropping off/picking up from the corresponding theater. Any other vehicle found blocking access to any loading dock will be towed at the owner's expense.

Delivery and pickup vehicles will be allowed temporary access to the loading dock or stage door of the venue that relates to the delivery/pickup, but only during the time in which they are actively loading or unloading. The vehicle will need to exit the parking/backstage area immediately after finishing loading or unloading. Vehicles left unattended after loading or unloading will be towed at the owner's expense.

Any clients or perspective clients, coming to tour the Martin Marietta Center or meet with staff should park in the lots directly across from the building or the performing arts parking deck. Please make arrangements with the Martin Marietta Center staff member you are meeting so that security can be aware of your arrival.

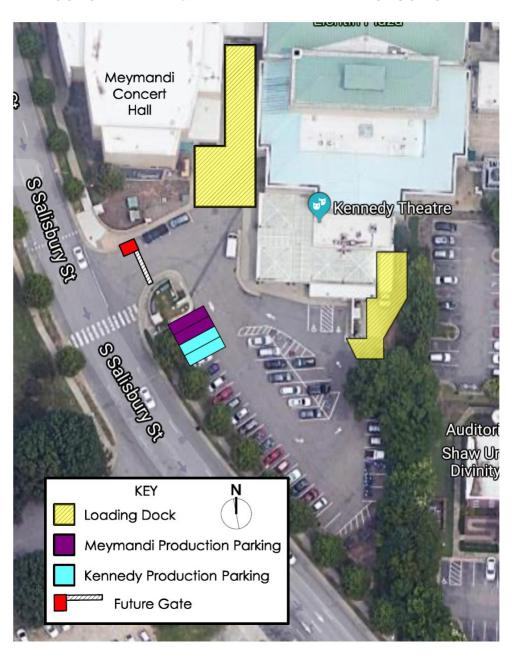
To discuss parking options for your cast, crew, and planners, please reach out to Albert Mata with The Car Park at (919) 833-7522 or amata@thecarpark.com.

Please be advised, the Martin Marietta Center for the Performing Arts is unable to assist with parking tickets.



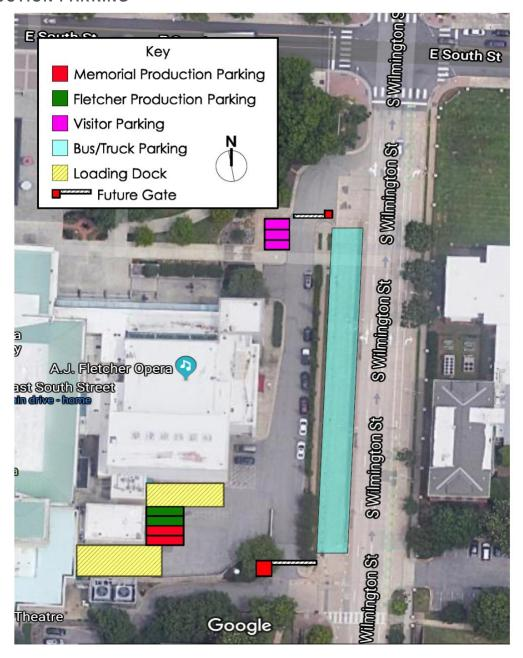
### EXHIBIT E – PRODUCTION PARKING MAPS

### MEYMANDI CONCERT HALL & KENNEDY THEATRE PRODUCTION PARKING





# RALEIGH MEMORIAL AUDITORIUM & A.J. FLETCHER OPERA THEATER PRODUCTION PARKING





### EXHIBIT F - LOADING DOCK ACCESS MAP

